


Water Trolley

Make your Solid water more accessible and easier to handle. Sizes configurable to accommodate your collection of <u>slabs</u>





Features




The alternately tilting shelf design, and ample space between each slot, allows easy selection and handling of the solid water

Two handles make it easy to control the trolley during transport

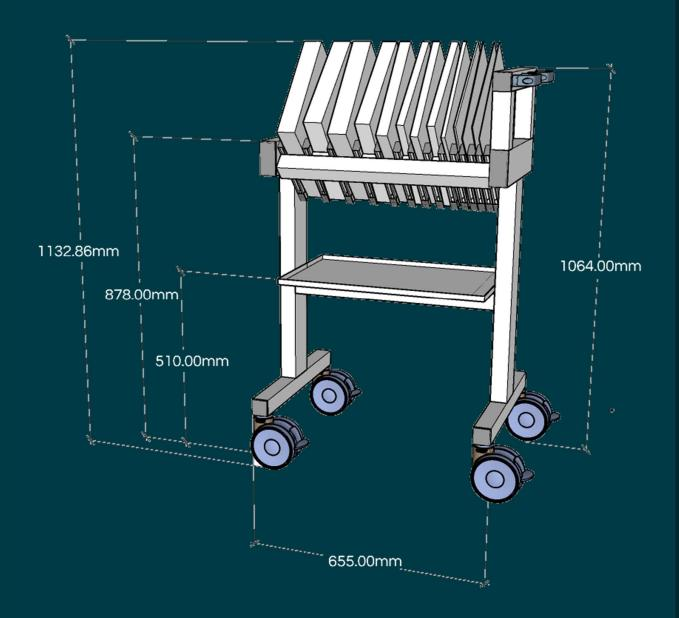
A shelf with a safety rim is provided for placing slabs with ion chambers

Large wheels for smoother transport and equipped with locks for secure transfer





Small Water Trolley Dimensions





Large Water Trolley Dimensions

